

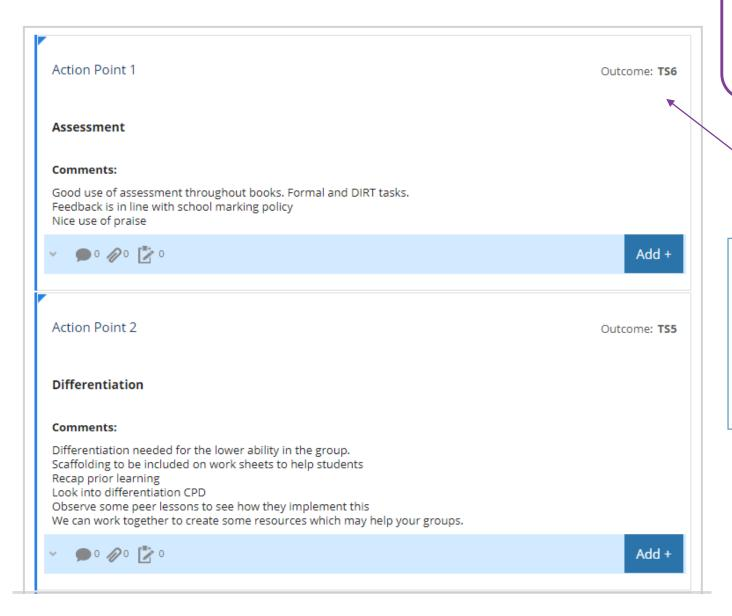
# NQT/PGCE Meetings

Set targets and reflect on practice.



Focus Areas
Action points
1-6

A short form to use during meetings with NQT's or PGCE students to set next steps and reflect on practice.



Outcome set "Teacher Standards"

Outcomes:

TS1 – TS8

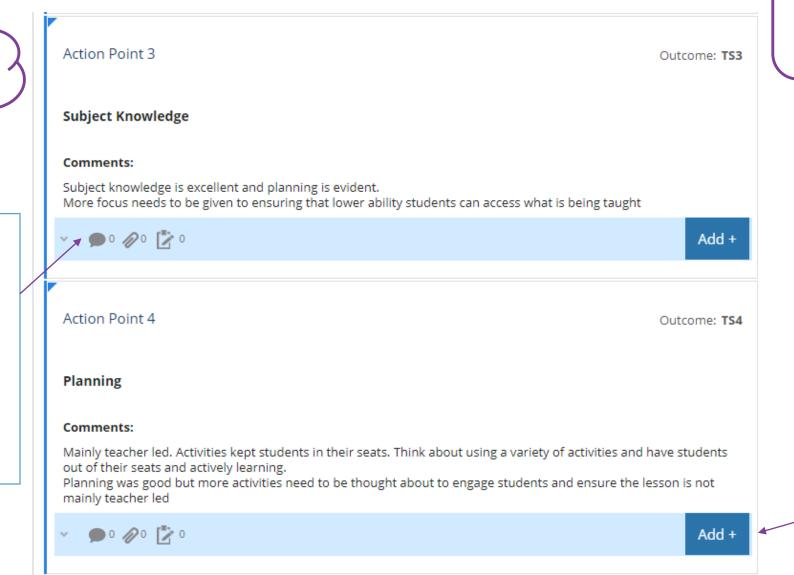
This form has an outcome of the Teacher Standards allowing you to select which standard each action relates to. This allows for constructive development.



## Focus Areas

Action points

Reflections can be added to records in view mode. This allows teachers to reflect on their meetings and encourages them to participate actively in their professional development



Outcome set "Teacher Standards"

Outcomes:

**TS1 - TS8** 

Follow up actions can be added to the record. This could be to report back to HoDs or line managers.

Actions could also be made by senior leaders to check in on this staff member and observe any new practices/ identified areas for development.



Focus Areas

Action points


This form only includes 6 Action Points. You could include more or less based on your school preference.



**Behaviour Management** 

#### Comments:

Behaviour policy is followed infrequently. You need to be stricter with the class and ensure that students are silent before giving instructions.




Action Point 6 Outcome: TS1

**High Expectations** 

#### Comments:

Ensure students are given every opportunity to meet their target by the end of the year.



### Outcome set "Teacher Standards"

Outcomes:

TS1 – TS8

Any comments made within a focus area will pull through into the details section of the reports.







sisrA Inform · Share · Reflect

Focus Areas

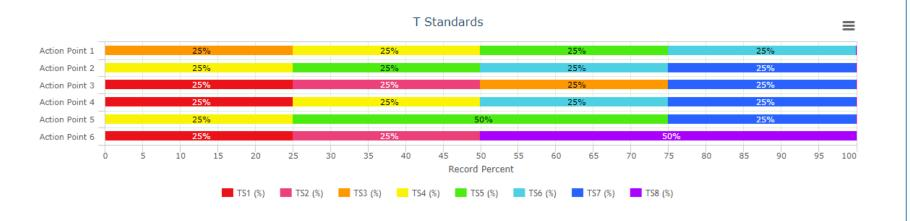
Action points 1-6

T Standards 🕐

0%

Focus Area Name 🌣	TS1 (%) \$	TS2 (%) \$	TS3 (%) 💠	TS4 (%) \$	TS5 (%) 💠	TS6 (%) \$	TS7 (%) \$	TS8 (%) \$	Record Count
Action Point 1	0.0	0.0	25.0	25.0	25.0	<u>25.0</u>	0.0	0.0	4
Action Point 2	0.0	0.0	0.0	25.0	25.0	25.0	25.0	0.0	4
Action Point 3	25.0	25.0	25.0	0.0	0.0	0.0	25.0	0.0	4
Action Point 4	25.0	0.0	0.0	25.0	0.0	25.0	25.0	0.0	*
Action Point 5	0.0	0.0	0.0	25.0	50.0	0.0	25.0	0.0	4
Action Point 6	25.0	25.0	0.0	0.0	0.0	0.0	0.0	50.0	4
Total	3	2	2	4	4	3	4	2	

As all of the focus areas are linked to the same outcome set, they are displayed neatly within the same chart in reports.



Outcome set "Teacher Standards"

Outcomes:

TS1 – TS8

This simple view allows for easy at a glance analysis of which Teacher Standards are being flagged the most and using the focus area report, line managers can easily implement relevant CPD.

100%