

Online Lesson Drop in

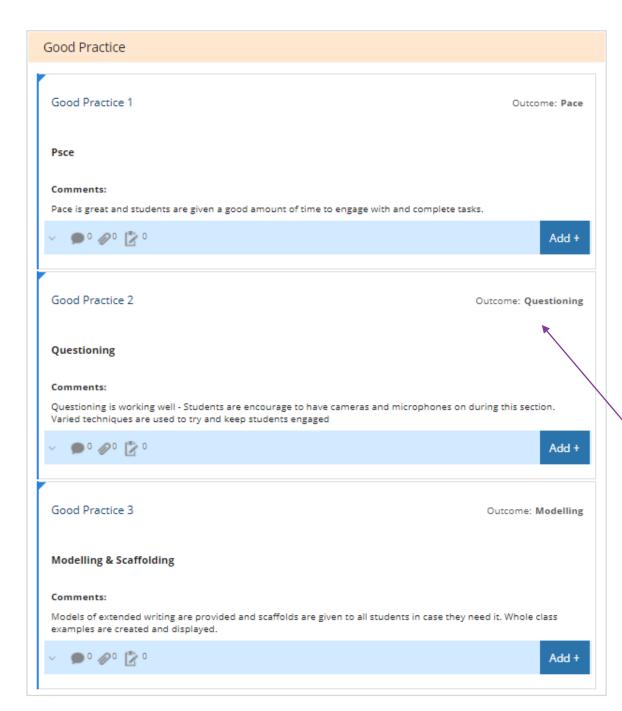
Created by Nicholas Chamberlaine Technology College





Focus Areas
Good Practice
1, 2 and 3

This form provides a simple way to reflect on teaching – this could be through drop ins from other staff or even recording your own practice and then reflecting.



Outcome set "Good Practice"

Outcomes:
Differentiation
Behaviour
Expectations and
Challenge
Subject Knowledge
Assessment
Questioning
Structure
Modelling
Pace
Other

This outcome set helps to highlight to leaders those staff members who could be used as a potential Online Teaching Coach. It also allows for the identification and sharing of good practice.



sisrA Inform · Share · Reflect

Focus Areas

Online Lesson CPD Support Needs Senior leaders will be able to use this information to implement any support needed. They can easily identify if specific areas are needed for whole school improvement.

Online Lesson CPD Support Needs

Live marking

Comments:

Look at ways to reduce time and workload with live marking. Consider ways to encourage peer assessment.

Focus areas allow for staff to engage with their records without being able to edit the observers' notes. Staff can use the "View" mode to add reflections, upload resources or create actions.

Outcome set "Online Lesson CPD"

Outcomes:
Setting work online
Live marking
Interactive teaching
Organise with Google
Classroom
Use of online learning
tasks
Creating online resources
Implementing AFL online
Other

Leaders are able to keep track of next steps and can create actions to follow up and to check staff members are acting on their feedback.







1

0%

Total

2

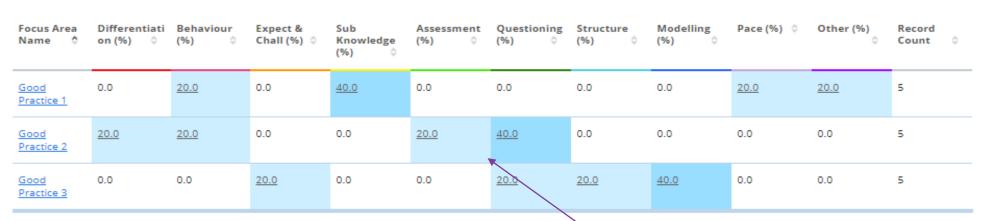
Focus Areas

Good Practice 1, 2 and 3.

2

1

Online Learning Good Practice 2

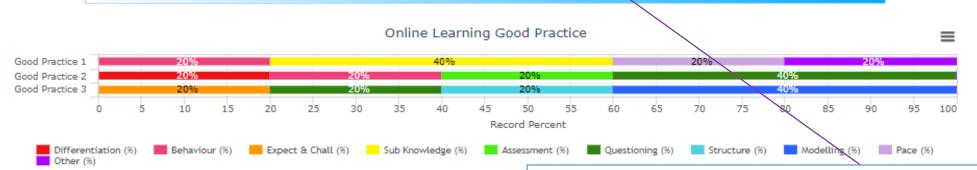


3

2

Outcome set "Good Practice"

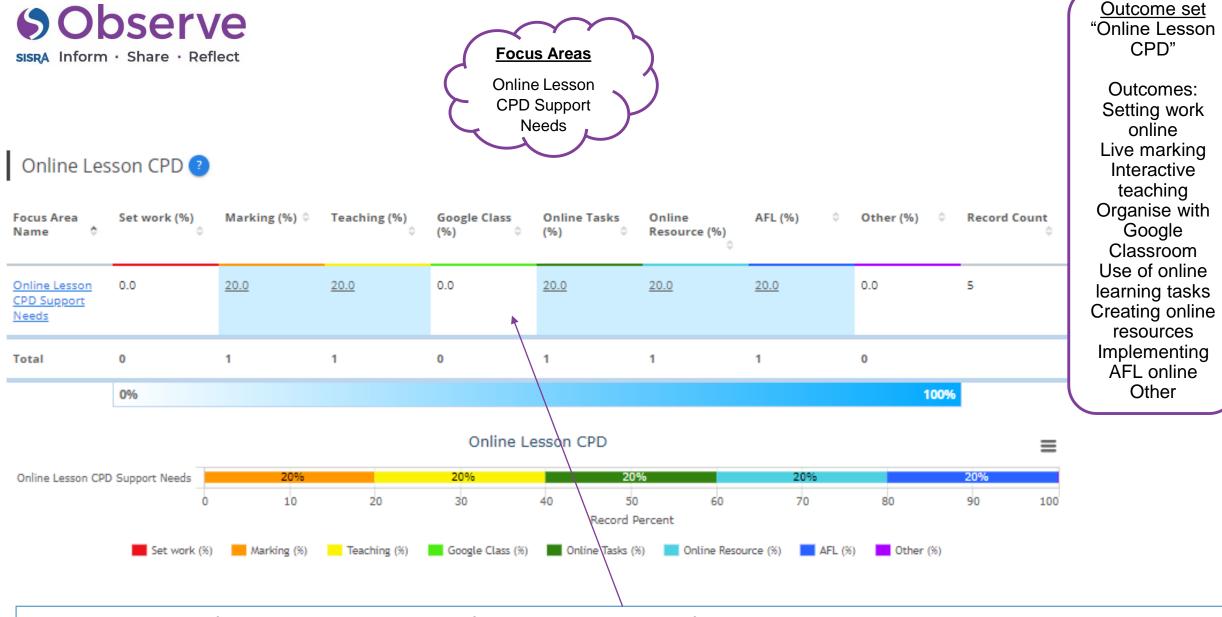
Outcomes:
Differentiation
Behaviour
Expectations and
Challenge
Subject
Knowledge
Assessment
Questioning
Structure
Modelling
Pace
Other



Easy at a glance analysis for staff to be able to evaluate good practice and consider those who may be willing to become online learning coaches for their colleagues. It allows for easy analysis of good practice across the school as a whole.

100%

1



Easy at a glance analysis for leaders to be able to evaluate further support needed and if any additional support needs to be arranged. They are able to keep track of this and can create actions to follow up on next steps to check staff members are acting on this.



Focus Areas

Good Practice 1

Focus Area Reports

By clicking into a focus area (The blue title of the row within your table) you can see a detailed analysis of results. Charts and graphs can be exported if needed.

Good Practice 1

Summary Information

			Good Practice 1 - Count	Good Practice 1 - Percent
utcome Name	Count	%	3	200
Differentiation	0	0.0	2 2	20%
Behaviour	1	20.0	1 1	1 1 20%
Expect & Chall	0	0.0	0 0 0 0 0	40%
Sub Knowledge	2	40.0	OHHerendited the sheet of the s	
Assessment	0	0.0	Outcome Name	Differentiation Behaviour Expect & Cha Sub Knowledge Assessment Questioning Structure Modelling Pace Other
Questioning	0	0.0	_	×
Structure	0	0.0		
Modelling	0	0.0		
Pace	1	20.0		
Other	1	20.0		

Outcome set "Good Practice"

Outcomes:
Differentiation
Behaviour
Expectations and
Challenge
Subject Knowledge
Assessment
Questioning
Structure
Modelling
Pace
Other

Detailed Information

Category	Faculty	Sub	ject	Staff							
Staff 💠	Differentiation (%)	Behaviour (%) 💠	Expect & Chall (%) ‡	Sub Knowledge (%) 0	(%)	Questioning (%) \$	Structure (%) \diamondsuit	Modelling (%) \Diamond	Pace (%) 💠	Other (%)	Total 0
Fletcher; Austin (AF)	0	0	0	100.0	0	0	0	0	0	0	1
Fletcher; James (JF)	0	100.0	0	0	0	0	0	0	0	0	1
Killen; Cassie (CK)	0	0	0	0	0	0	0	0	100.0	0	1
Small; Mal (MS)	0	0	0	0	0	0	0	0	0	100.0	1

This template has been replicated within a SISRA system. All data is demonstrative.

<u>Detailed</u> <u>information</u>

Allows for leaders to filter results by category, faculty, subject or staff. This allows for easy identification.